## **REITs and Inflation**

## June 2021

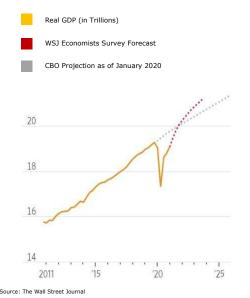


The speed at which the U.S. recovery is accelerating has taken the market by surprise. Consumers have trillions of dollars of accumulated savings they want to spend and businesses are reopening faster than expected. Combined, these drivers have powered global equity markets past their 2020 pre-pandemic highs. While these positive data points are welcomed, there remains material disruption in the supply chain leading to supply/demand mismatches and the unintended consequence of inflation. **Our view is that inflation is a tailwind for the real estate industry that will positively influence future cash flows (higher), asset values (higher) and new supply (lower).** Investment in real estate and REITs create a potential solution to maintaining investor's purchasing power.

Demand, driven by higher private and public consumption, is compounded by the restart of corporate investment and exporting. But supply is not keeping up due to production delays, inventory problems and challenges with transportation. We think higher wages and prices will remain elevated for the next 12-24 months causing short term price volatility.

The recent Wall Street Journal Economists Survey demonstrated a much steeper Gross Domestic Product ("GDP") growth than last year's Congressional Budget Office expectation, as demonstrated in Figure 1. GDP is spiking and is about to overshoot with the implication that inflation can continue to be elevated a little longer than previously expected.

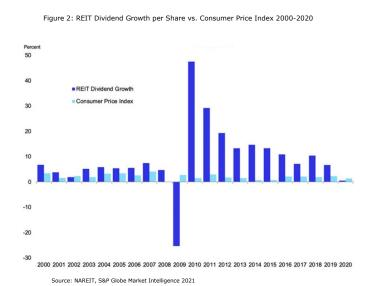
Figure 1: Recent projections of the economic recovery exceed initial forecasts.



The U.S. Bureau of Labor Statistics reported that the Consumer Price Index ("CPI") increased by 5.0% over the last 12 months, the largest increase since 2008. While inflation has exceeded its target, the Federal Reserve expects this level to be temporary and has restated its willingness to tolerate higher short-term inflation as recently as June 22<sup>nd</sup>.

What makes this economic backdrop different is that the expectation of inflation, whether transitory or more structural in nature, is coupled with the prospect of high growth. Investors should position themselves accordingly.

As you can see in Figure 2, REIT dividend increases alone have outperformed inflation in 18 of the last 20 years. Over the 20-year period, the average compounded annual dividend growth per share was 8.9% compared to 2.2% for CPI.



REIT's dividend increases alone have outperformed inflation in 18 of the last 20 years.

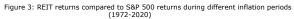
An investor's total return comes from two components, income and capital appreciation. In an inflationary environment, real estate stands ready to benefit from both, as it has done historically. And unlike other real assets, such as commodities and/or precious metals, real estate cash flows are underpinned by predictable and recurring contractual leases which contain inflation protection mechanisms.

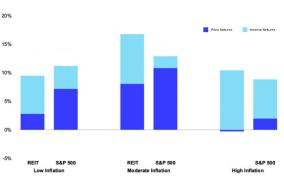
Let's focus first on the income component. Rents reset upon renewal or the releasing of vacant space. In the current environment, where higher inflation is linked to stronger economic growth, rents benefit from and thus hedge past and expected inflation. Real estate sectors with short term leases (apartments, single family rentals, self-storage, hotels and seniors housing) have revenues that move up quickly as lease rates adjust to changes in inflation. Multi-year leases (office, retail, industrial and data centers) have embedded contractual annual rental rate increases tied to the previous year's rate of inflation as part of their lease structures. Finally, we believe that even if inflation does prove to be transitory, the market's expectation of future inflation can improve the negotiating power of landlords and result in higher rents.

Finally, we believe that even if inflation does prove to be transitory, the market's expectation of future inflation can improve the negotiating power of landlords and result in higher rents.

Turning to capital appreciation, increases in underlying cash flows will lead to growth in asset values resulting in higher "NAV" for the REITs themselves. As the economy fully re-opens and economic conditions continue to strengthen, capital that has accumulated during the pandemic will take seek to advantage of improving commercial and residential real estate fundamentals. The existing positive yield spread over government bonds offers investors a path to generating an attractive return on invested capital.

Combining both income and capital appreciation REITs outperform equities through all but low inflationary environments as demonstrated in Figure 3 below. Periods of high inflation see strong income return more than offsetting the temporary softening of prices. During periods moderate inflation, although the S&P 500 had stronger price returns, income returns for REITs lead to the outperformance over S&P 500.



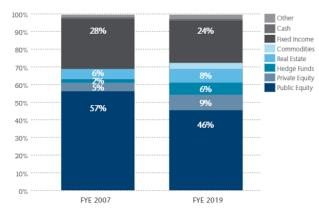


Source: NAREIT, FTSE Nareit All Equity REIT Index and S&P 500 Index

REITs also have a built-in financial advantage compared to other equities. Debt comes in the form of mortgages (i.e. debt secured by property) allowing REITs to borrow both long term and at exceptionally attractive fixed interest rates. As inflation grows, the largest component of the expense side stays flat while revenues expand.

Pension funds continue to source investments that deliver the highest expected risk-adjusted return to meet their growing liabilities and are lowering exposures to public equity and fixed income as seen in Figure 4. Fueled by greater longevity risk and as alternative investments become more institutionally acceptable, real estate is becoming an increasingly larger portion of asset allocations. This greater institutional demand ultimately leads to value increases for the underlying real estate.

Figure 4: Global Pension Asset Allocation



Source. AON

Regardless of the quantum of inflation, REITs outperform equities through various inflationary environments.

Furthermore, new supply is likely to be muted. Construction costs have risen at well above the rate of CPI, predominantly due to labor and raw material costs, pushing up replacement cost. Lumber and copper prices, two key building materials, have increased by ~228% and ~66%, respectively since the start of 2020. Higher replacement costs typically result in a diminishing rate of return on new development, making the development of new buildings less attractive. This should translate to lower levels of new supply, which in turn benefits existing landlords in terms of pricing power and further supports higher asset values on existing properties.

Fueled by greater longevity risk and as alternative investments become more institutionally acceptable, real estate is becoming an increasingly larger portion of asset allocations.

Our 2021 global outlook published in January, remains unchanged: we are embracing the global recovery and 2021 is the beginning of the great "REIT-opening". REITs are up approximately 10% year-to-date. Our valuation models suggest that global REITs are still undervalued and priced at significant discounts to intrinsic value (a blend between NAV and discounted cash flow), by up to 30%. Assuming a two-year time period to reach intrinsic value and when combined with dividend payouts, this equates to an annualized total return of 15%-20%.

Investors, large and small, are seeking stable sources of return in an increasingly changing world. The underlying fundamentals and characteristics of real estate position it well regardless of whether inflation is here to stay or not, making it a critical ingredient in portfolio construction.

TORONTO NEW YORK HAMBURG HONG KONG

## Disclaimer

Certain statements in this presentation about Hazelview Securities Inc. and/or Hazelview Securities(US) LLC (together "Hazelview"), its affiliates and managed accounts and their businesses, operations, investments and strategies and financial performance and condition may constitute forward-looking information, future oriented financial information or financial outlooks (collectively, "forward-looking statements"). The forward-looking statements are stated as of the date of this presentation and are based on estimates and assumptions made by Hazelview in light of its experience and perception of historical trends, current conditions and expected future developments, as well as other factors that Hazelview believes are appropriate and reasonable in the circumstances. There can be no assurance that such forward-looking statements will prove to be accurate, as actual results, performance and future events could differ materially from those anticipated in such statements. Past performance is not an indication of future returns, and there can be no guarantee that targeted returns or yields can be achieved.

The assets, earnings and value of securities of issuers involved in the real estate sector are influenced by a number of different factors including economic cycles, inflation, the cost of capital available to real estate issuers, the level of short and long-term interest rates, the timing of increases in supply, consumer confidence, investor confidence in competing asset classes, demographic trends, the policies of various levels of governments and the economic well-being of industries such as retail and tourism. Real estate issuers generally are subject to certain risks related to their direct ownership of real estate. Real property investments are affected by general economic conditions, local real estate markets, supply and demand for leased premises, competition for other available premises and various other factors. The value of real property and any improvements thereto may also depend on the credit and financial stability of the tenants and upon the vacancy rates of the underlying property portfolio. There are certain types of risks relating to the ownership of real estate, generally of a catastrophic nature, such as wars, terrorism or environmental contamination, which may be either uninsurable or not insurable on an economically viable basis. In addition, environmental laws may render a real estate issuer liable for the costs of removal of certain hazardous substances and the remediation of certain hazardous locations. Real estate ownership may also require certain significant expenditures, including property taxes, maintenance costs, mortgage payments, insurance costs and related charges regardless of whether property is producing income.

This presentation is for informational purposes only and does not represent an offer to sell or solicitation to buy securities. No securities commission or similar regulatory authority has reviewed this document and any representation to the contrary is an offence. Information contained in this document is believed to be accurate and reliable, however, we cannot guarantee that it is accurate or complete or current at all times. The information provided is subject to change without notice and neither Hazelview nor is affiliates will be held liable for inaccuracies in the information presented. All amounts in Canadian dollars unless otherwise specified. Neither this document, nor any offering memorandum related to such securities, should be distributed, reproduced, or communicated to a third party without the express written consent of Hazelview.

Hazelview Securities Inc. is currently registered with the Ontario Securities Commission as a portfolio manager, investment fund manager, and exempt market dealer and the U.S. Securities and Exchange Commission as an Investment Adviser. Hazelview Securities (US) LLC is registered with the U.S. Securities and Exchange Commission as an Investment Adviser. Hazelview's US advisory business is conducted by Hazelview Securities (US) LLC. Hazelview Securities Inc. and Hazelview Securities (US) LLC are wholly-owned subsidiaries of Hazelview Investment Inc.

Information in this document about Hazelview its operations, investments and strategies, prospects, and financial performance and condition, are based on estimates and assumptions made by Hazelview in light of its experience and perception of historical trends, current conditions and expected future developments, as well as other factors that Hazelview believes are appropriate and reasonable in the circumstances. There can be no assurance that such estimates will prove to be accurate, as actual results, performance and future events could differ materially from those anticipated. Past results are not indicative of future performance. These materials are for information purposes only and do not constitute an offer to sell or a solicitation to buy securities. They are not to be distributed, reproduced, or communicated to a third party without the express written consent of Hazelview.

The assets referred to in this presentation include collective investment schemes which have not been authorized or recognized by the Financial Conduct Authority ("FCA") in the United Kingdom. Accordingly, this presentation is not being distributed to, and must not be passed on, to the general public in the United Kingdom. This presentation is not to be distributed, delivered or passed on to any person resident in the United Kingdom, unless it is being made only to, or directed only at, persons falling within the following categories: (a) if made by a person who is not an authorized person under the financial services and markets act 2000 ("FSMA"), is being made only to or, directed only at: (i) persons falling within the categories of "investment professionals" as defined in article 19(5) of the Financial Services and Markets Act (Financial Promotion) Order 2005 as amended (the "FPO"); (ii) persons falling within any of the categories of persons described in article 49(2) of the FPO (high net worth companies, unincorporated associations, etc); (iii) persons falling within the categories of "certified high net worth individual" described in article 48(2) of the FPO (being individuals who have certified their net worth in the form and as required by the FPO); (iv) "self-certified sophisticated investors" described in article 50A(1) of the FPO (being individuals who have certified that they are a sophisticated investor, in the form and as required by the FPO); or any other person to whom it may otherwise lawfully be provided.

THIS DOCUMENT IS FOR INVESTMENT PROFESSIONALS AND HIGH NET WORTH COMPANIES AND IS NOT MEANT TO BE USED BY RETAIL INVESTORS